

Board-Approved Options For Homeowner Exterior Modifications and Improvements

No Unit shall be altered without the prior written approval of the Board, Architectural Committee or other duly authorized agent of the Board. All duly approved alterations shall be completed in a professional, workmanlike manner, within a reasonable time frame, at a minimal inconvenience to the Owner's neighbors, and all such alterations shall be architecturally compatible with the rest of the Project.

All requests are reviewed on a case-by-case basis.

Front Door Stain



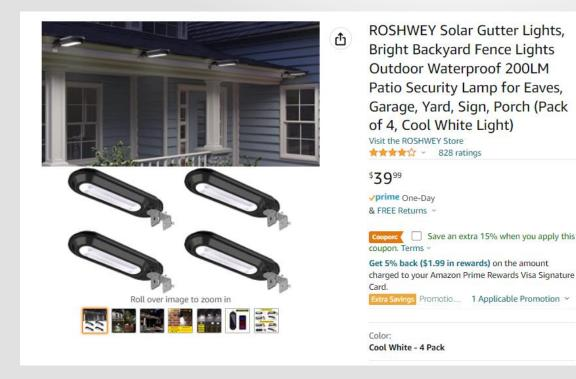
Supplier: Lowe's

Item # 15955

Model # 56505A/01

Color: Canyon Brown

Address Plaque Light



Supplier: Amazon
To view/purchase, click Here

ROSHWEY Solar Gutter Lights,
Bright Backyard Fence Lights
Outdoor Waterproof 200LM Patio
Security Lamp for Eaves, Garage,
Yard, Sigh, Porch (Pack of 4, Cool
White Light)

These lights come with mounting screws so they can be secured to the exterior of the unit directly above the address placard and comes with 4 lights should you have to replace it.

If you have questions about appropriate installation, please call the Alliance office at (801) 728-0454.

Replacement Address Plaques

Option 1

Supplier: Rational Plaques

1st Item: Whitehall Arch Marker Estate Wall Address

Plaque - Two Line

Measurements: 23.75"L x 14"W x 0.375"H

Color: Bronze/Gold

https://rationalplaques.com/products/whitehall-

arch-marker-estate-wall-plaque-two-

line?variant=44655188574495

Whitehall Arch Marker Estate Wall Plaque - Two Line



To obtain 3 lines for the address signs, you will have to custom order a 2-line plaque and an extension plate for the 3rd line. Product details, dimensions, approved color, and links to purchase are shown below. Please note that Line 1 of the plaque is intended to be the building number, Line 2 is intended to be the street name, and the extension plate is intended to be the unit number and letter combination. Replacements must be installed in the same location as the existing placards with as minimal impact on the stucco as possible.

Bronze/Gold

Line 1 *

Unit 26A

2nd Item: Whitehall Estate Arch Plague Extension – One Line Measurements: $23.75" \times 4.25"$ Color: Bronze/Gold https://rationalplagues.com/products/whitehallarch-extension-estate-wall-plague-oneline?variant=44675721298207 Whitehall Estate Arch Plaque Extension - One Line 1072OG \$89.99

Replacement Address Plaques (Continued)

Option 2

Take the current placard to an engraving company, such as Gold Star Award and Engraving, and have them create a matching placard to replace the existing one with.

If desired, you can use the address format that is approved in Option 1 to update your placard when ordering a replacement from an engraving company, provided it meets the color scheme, dimensions, and text formatting indicated in Option 1.

Replacements must be installed in the same location as the existing placards with as minimal impact on the stucco as possible.



Curb Address Numbers

The Board has pre-approved having reflective address numbers painted on the curbs at the ends of the driveways if residents wish to do so.

This is the criteria for approved curb numbers:

Reflective paint White background with black numbering	4" character height
Centered at the end of the driveway	Formatting Address number and unit distinction.

4495 UNIT A

Ground Improvement



Model # 647185

Store SKU # 647185

Color: Brown




Item# 48356

Color: Dark Brown



Pella Create Your Own - Storm Door Frame




Pella Select Aluminum 36-in x 81-in Storm Door Frame Item # 147639 Model # 90562



Pella Select Aluminum 36-in x 81-in Storm Door Frame Item # 147641 Model # 90567

Pella Create Your Own - Storm Door Glass Inserts



Pella Select 1/8-in x 30.875-in x 74.125-in Clear Tempered Storm

Door Glass

Item # 181147


Model # 91360



Pella Select 1/8-in x 74.125-in x 30.875-in Clear Tempered Storm **Door Glass**

Item # 704204







Pella Select 1/8-in x 30.875-in x 74.125-in Clear Tempered Storm

Door Glass

Item # 147644

Model # 90570



Pella Full - View Storm Doors



Pella Select Brown Full-View Aluminum Storm Door (Common: 36-in x 81-in; Actual: 35.75-in x 79.875-in) Item # 819495 Model # 6000LE04217




Pella Select Black Full-View Aluminum Storm Door (Common: 36-in x 81-in; Actual: 35.75-in x 79.875-in) Item # 819540 Model # 6000LE05217





Pella Mid - View Storm Doors




Pella Rolscreen 36-in x 81-in Full-view Retractable Screen Aluminum Storm Door

Brown Item #1021141 Model #5600042E

Black Item #1021139 Model #5600052E







Pella Create Your Own & Pella Full/Mid-View Storm Door

Approved Hardware

